

# **Data Hub**

## Empowering development through data and statistics

### **GENERAL PROFILE: NORFOLK ISLAND**







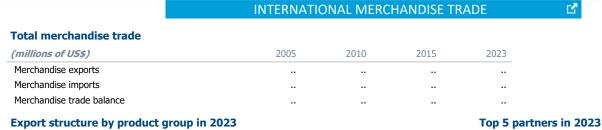








(exports, millions of US\$)



Merchandise exports

growth rate in 2023

Export structure by product group in 2023

(as % of total exports)


No data available

No data available

INTERNA	INTERNATIONAL TRADE IN SERVICES			
Total trade in services <sup>2</sup>				
(millions of US\$)	2005	2010	2015	2023
Services exports				
Services imports				
Services trade balance				
Services exports by main cat	tegory <sup>2</sup>			
(as % of total services)	2005	2010	2015	2023
Transport				
Travel				
Other services				

TRADE INDICES	ď
No data available	

	ECONOMIC TRENDS				· · · · · · · ·
Economic indicators					
(millions of US\$ unless otherwise specified)	2005	2010	2015	2023	
GDP, current					
GDP per capita, current US\$					
Real GDP growth, y-on-y, %					
Current account balance, % of GDP					
Exchange rate (/US\$)					




**GDP** by expenditure in 2022

(as % of total GDP)

No data available

## **NORFOLK ISLAND**

	FDI AND EXTERNAL FINANCIAL RESOURCES				
Financial flows					
(millions of US\$ unless otherwise specified)	2005	2010	2015	2023	
FDI inflows					
FDI outflows					
Personal remittances, % of GDP					



### **Financial flows trends**

(millions of US\$)

No data available

TRADI	E IN GOODS AND	SERVICES	G,	
Frade balance indicators <sup>2</sup>				
(as % and index)	2005	2010	2015	2023
Balance, % of GDP				
Balance, % of imports				
Normalized balance				
Trade openness <sup>2</sup>				
(sum of imports and exports as	s % of GDP)			
	No data avail	able		

## LIVING AREA

### Population by living area in 2023

(% of population)

No data available

	OTHER INDICATORS						
laritime transport indicators							
	2005	2010	2015	2023			
Merchant fleet, national flag (thousands of DWT)							
Container port throughput (TEU)							
information economy indicators							
as % of)	2005	2010	2015	2023			
Share of ICT goods, % of total exports							
Share of ICT goods, % of total imports							
Share of workforce involved in the ICT sector							



### **NORFOLK ISLAND**

Source: UN Trade and Development, UNCTADstat (https://unctadstat.unctad.org/datacentre)

#### Notes:

- Land area refers to the total area of a country excluding area under inland water bodies. It differs from the country area, that includes area under inland water bodies, but excludes offshore territorial waters.
- 2 Statistics presented correspond to the 6th edition of the IMF Balance of Payments and International Investment Position Manual (BPM6, 2009).
- u Estimated. Data refers to 2020.

#### Symbols for missing values:

- O Zero means that the amount is nil or negligible
- .. No value reported or collected
- \_ Not applicable
- .. Not available, including no quotation
- # Non-relevant calculation
- Not publishable
- \*\*\* Negative accumulation of flows; Value included in regional and global totals

#### Abbreviations & acronyms:

DWT: Dead weight tons

FDI: Foreign direct investment GDP: Gross domestic product

ICT: Information and communication technology

TEU: Twenty foot equivalent unit

US\$: United States dollar

#### Disclaimer:

The designations employed and the presentation of the material on the UNCTAD Data Hub do not imply the expression of any opinion whatsoever on the part of the secretariat of the United Nations concerning the legal status of any country, territory, city or area, or of its authorities, or concerning the delimitation of its frontiers or boundaries.

Where the designations "economy" or "country or area" appear in texts or tables, they cover regions, countries, territories, cities or areas.

UNCTAD strives for the highest level of accuracy and is committed to promptly correcting any errors on its part. It does not guarantee or make any express or implied representations regarding the accuracy, reliability, correctness, fitness for use for a particular purpose, or otherwise, whatsoever, of any of the tables in the UNCTAD Data Hub.

Generation date: 15 April 2025