

UNCTADstat

Empowering development through data

GENERAL PROFILE: KOSOVO















	INTERNATI	ONAL MERC	HANDISE T	RADE ♂	
Total merchandise trade					
(millions of US\$)	2005	2010	2015	2023	· · ·
Merchandise exports	_				
Merchandise imports	_				Merchandise export growth rate in 202
Merchandise trade balance	-				growth rate in 202
Export structure by product group in 2023				Top 5 partners in 2023	
(as % of total exports)				(exports, millions of US\$)	

No data available

No data available

INTERNA	TIONAL TRADE	IN SERVICES	S 🗗	
Total trade in services ²				
(millions of US\$)	2005	2010	2015	2023
Services exports	_	758	1 057	3 214
Services imports	_	526	548	1 448
Services trade balance	_	231	508	1 766
Services exports by main ca	tegory ²			
(as % of total services)	2005	2010	2015	2023
Transport	_	5.4	3.5	4.2
Travel	_	56.9	75.7	74.5
Other services	_	36.6	19.4	21.1

TRADE INDICES	ď
No data available	

	ECONOMIC TRENDS			
conomic indicators				
nillions of US\$ unless otherwise specified)	2005	2010	2015	2023
DP, current	_	5 339	6 293	10 616
DP per capita, current US\$	_	2 985	3 538	6 244
al GDP growth, y-on-y, %	_	4.94	5.92	3.80
urrent account balance, % of GDP	_			
xchange rate (/US\$)	_	_	_	

+3.8 %

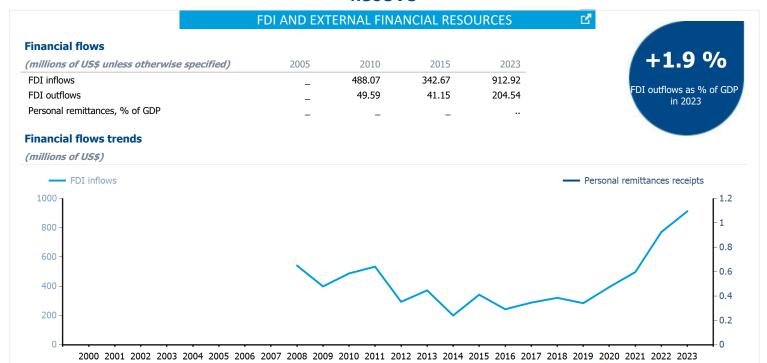
Gross domestic product growth rate in 2023

GDP by expenditure in 2022

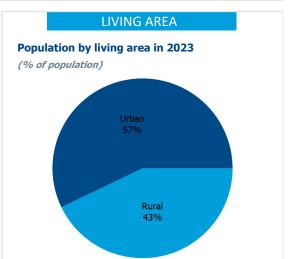
(as % of total GDP)

No data available

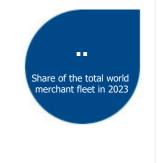
KOSOVO







	OTHER INDICATORS			
Maritime transport indicators				
	2005	2010	2015	2023
Merchant fleet, national flag (thousands of DWT)	_			
Container port throughput (TEU)		-	-	
Information economy indicators				
(as % of)	2005	2010	2015	2023
Share of ICT goods, % of total exports	_	_	_	
Share of ICT goods, % of total imports	_	_	_	
Share of workforce involved in the ICT sector	_	_	_	



KOSOVO

Source: UNCTADstat (http://unctadstat.unctad.org)

Notes:

- Land area refers to the total area of a country excluding area under inland water bodies. It differs from the country area, that includes area under inland water bodies, but excludes offshore territorial waters.
- 2 Statistics presented correspond to the 6th edition of the IMF Balance of Payments and International Investment Position Manual (BPM6, 2009).

Symbols for missing values:

- O Zero means that the amount is nil or negligible
- .. No value reported or collected
- _ Not applicable
- ... Not available, including no quotation
- # Non-relevant calculation
- Not publishable
- *** Negative accumulation of flows; Value included in regional and global totals

Abbreviations & acronyms:

DWT: Dead weight tons
FDI: Foreign direct investment
GDP: Gross domestic product

ICT: Information and communication technology

TEU: Twenty foot equivalent unit

US\$: United States dollar

Disclaimer:

The designations employed and the presentation of the material on UNCTADstat do not imply the expression of any opinion whatsoever on the part of the secretariat of the United Nations concerning the legal status of any country, territory, city or area, or of its authorities, or concerning the delimitation of its frontiers or boundaries.

Where the designations "economy" or "country or area" appear in texts or tables, they cover regions, countries, territories, cities or areas.

UNCTAD strives for the highest level of accuracy and is committed to promptly correcting any errors on its part. It does not guarantee or make any express or implied representations regarding the accuracy, reliability, correctness, fitness for use for a particular purpose, or otherwise, whatsoever, of any of the tables in UNCTADstat.

Generation date: 11 October 2024