

Data Hub

Empowering development through data and statistics

GENERAL PROFILE: ICELAND









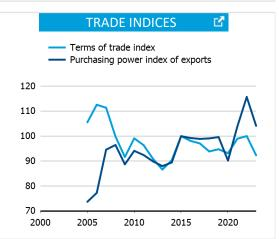


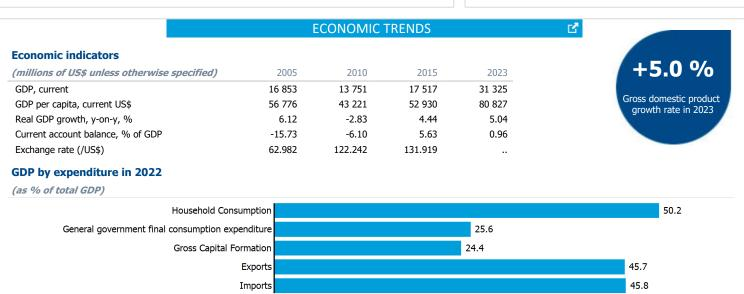




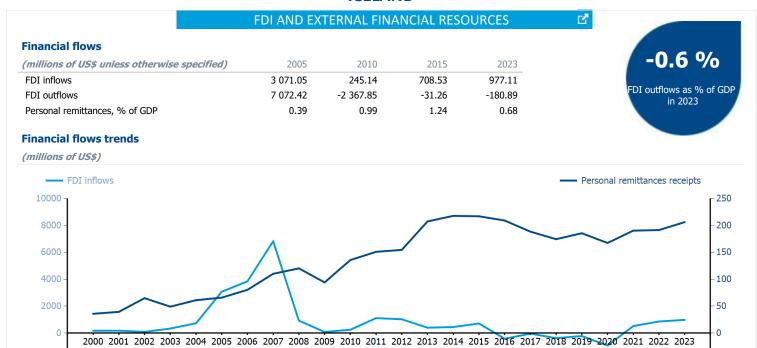


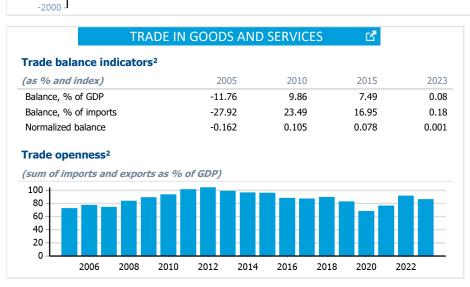
INTERNA	TIONAL TRADI	E IN SERVICES	S 🗹	
otal trade in services ²				
(millions of US\$)	2005	2010	2015	2023
Services exports	2 222	3 016	4 364	6 635
Services imports	2 414	2 185	2 810	4 521
Services trade balance	-193	831	1 554	2 114
Services exports by main ca	tegory ²			
(as % of total services)	2005	2010	2015	2023
Transport	-	38.8	35.6	30.5
Travel	-	18.6	37.3	46.6
Other services	_	(e) 27.9	23.0	(e) 22.0

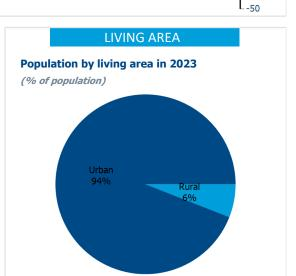




ICELAND







	OTHER INDICATORS			ď				
Maritime transport indicators								
	2005	2010	2015	2023				
Merchant fleet, national flag (thousands of DWT)	80	69	16	18				
Container port throughput (TEU)		192 778	277 629	425 000				
Information economy indicators								
(as % of)	2005	2010	2015	2023				
Share of ICT goods, % of total exports	0.10	0.07	0.18	0.21				
Share of ICT goods, % of total imports	6.37	4.24	5.34	5.75				
Share of workforce involved in the ICT sector								

0.001 %Share of the total world merchant fleet in 2023

ICELAND

Source: UN Trade and Development, UNCTADstat (https://unctadstat.unctad.org/datacentre)

Notes:

- Land area refers to the total area of a country excluding area under inland water bodies. It differs from the country area, that includes area under inland water bodies, but excludes offshore territorial waters.
- 2 Statistics presented correspond to the 6th edition of the IMF Balance of Payments and International Investment Position Manual (BPM6, 2009).
- e Estimated.
- u Estimated. Data refers to 2020.

Symbols for missing values:

- O Zero means that the amount is nil or negligible
- .. No value reported or collected
- _ Not applicable
- ... Not available, including no quotation
- # Non-relevant calculation
- Not publishable
- *** Negative accumulation of flows; Value included in regional and global totals

Abbreviations & acronyms:

DWT: Dead weight tons
FDI: Foreign direct investment
GDP: Gross domestic product

ICT: Information and communication technology

TEU: Twenty foot equivalent unit

US\$: United States dollar

Disclaimer:

The designations employed and the presentation of the material on the UNCTAD Data Hub do not imply the expression of any opinion whatsoever on the part of the secretariat of the United Nations concerning the legal status of any country, territory, city or area, or of its authorities, or concerning the delimitation of its frontiers or boundaries.

Where the designations "economy" or "country or area" appear in texts or tables, they cover regions, countries, territories, cities or areas.

UNCTAD strives for the highest level of accuracy and is committed to promptly correcting any errors on its part. It does not guarantee or make any express or implied representations regarding the accuracy, reliability, correctness, fitness for use for a particular purpose, or otherwise, whatsoever, of any of the tables in the UNCTAD Data Hub.

Generation date: 15 April 2025