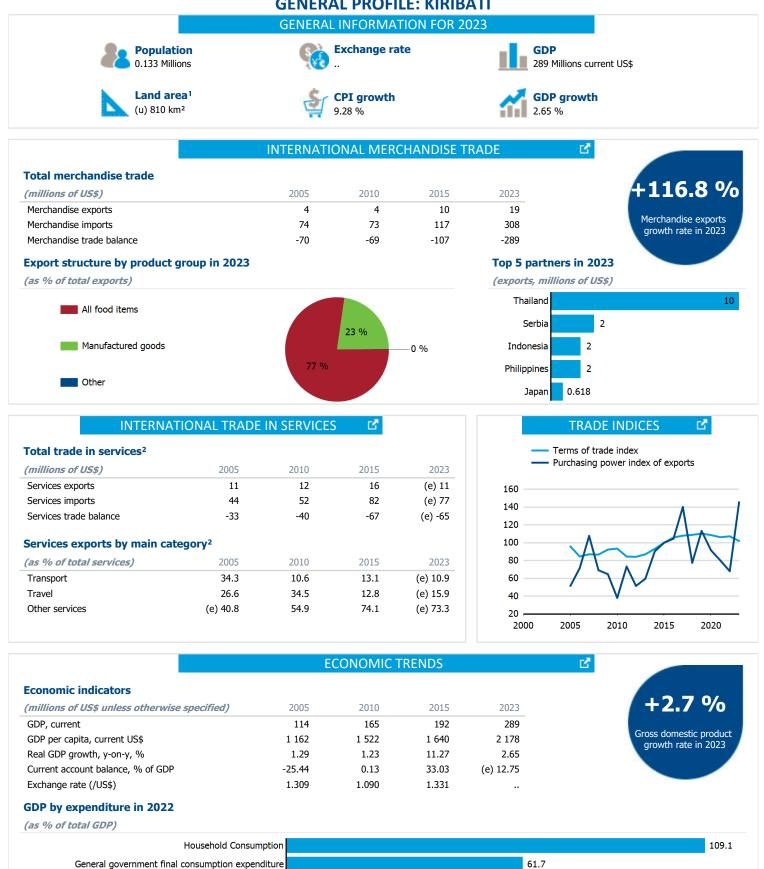


Data Hub

Empowering development through data and statistics

GENERAL PROFILE: KIRIBATI



20.2

Gross Capital Formation

Exports

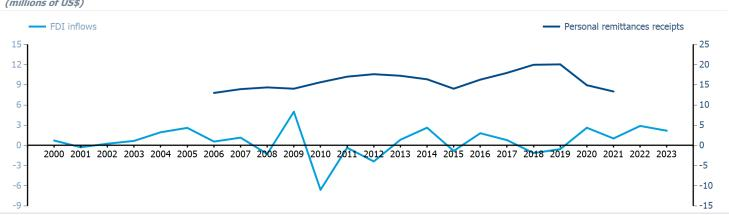
Imports

7.6

KIRIBATI FDI AND EXTERNAL FINANCIAL RESOURCES Ľ **Financial flows** 0 % (millions of US\$ unless otherwise specified) 2005 2010 2015 2023 FDI inflows 2.61 (k) -6.60 (k) -0.82 2.18 FDI outflows as % of GDP FDI outflows 0.15 (k) 0.06 (k) 0.12 0.10 in 2023 Personal remittances, % of GDP 10.08 8.25

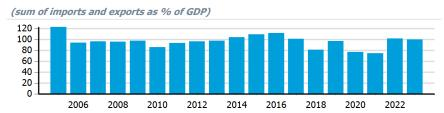
Financial flows trends

(millions of US\$)



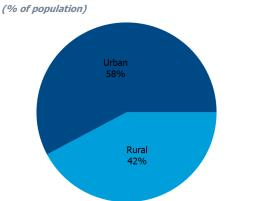
TRAD	TRADE IN GOODS AND SERVICES			
Trade balance indicators ²				
(as % and index)	2005	2010	2015	2023
Balance, % of GDP	-93.64	-62.56	-81.54	(e) -86.38
Balance, % of imports	-86.45	-84.40	-85.38	(e) -92.75
Normalized balance	-0.761	-0.730	-0.745	(e) -0.865

Trade openness²





LIVING AREA



0.011 %

Share of the total world merchant fleet in 2023

Ľ

OTHER INDICATORS

Maritime transport indicators				
	2005	2010	2015	2023
Merchant fleet, national flag (thousands of DWT)	4	829	670	256
Container port throughput (TEU)				
Information economy indicators				
(as % of)	2005	2010	2015	2023
Share of ICT goods, % of total exports			0.03	
Share of ICT goods, % of total imports	1.32	1.80	5.90	

KIRIBATI

Source: UN Trade and Development, UNCTADstat (https://unctadstat.unctad.org/datacentre)

Notes:

- 1 Land area refers to the total area of a country excluding area under inland water bodies. It differs from the country area, that includes area under inland water bodies, but excludes offshore territorial waters.
- Statistics presented correspond to the 6th edition of the IMF Balance of Payments and International Investment Position Manual (BPM6, 2009).
 Estimated.
- k Asset/liability basis.
- u Estimated. Data refers to 2020.

Symbols for missing values:

- 0 Zero means that the amount is nil or negligible
- .. No value reported or collected
- _ Not applicable
- ... Not available, including no quotation
- # Non-relevant calculation
- Not publishable
- *** Negative accumulation of flows; Value included in regional and global totals

Abbreviations & acronyms:

- DWT: Dead weight tons
- FDI: Foreign direct investment
- GDP: Gross domestic product
- ICT: Information and communication technology
- TEU: Twenty foot equivalent unit
- US\$: United States dollar

Disclaimer:

The designations employed and the presentation of the material on the UNCTAD Data Hub do not imply the expression of any opinion whatsoever on the part of the secretariat of the United Nations concerning the legal status of any country, territory, city or area, or of its authorities, or concerning the delimitation of its frontiers or boundaries.

Where the designations "economy" or "country or area" appear in texts or tables, they cover regions, countries, territories, cities or areas.

UNCTAD strives for the highest level of accuracy and is committed to promptly correcting any errors on its part. It does not guarantee or make any express or implied representations regarding the accuracy, reliability, correctness, fitness for use for a particular purpose, or otherwise, whatsoever, of any of the tables in the UNCTAD Data Hub.

Generation date: 15 April 2025