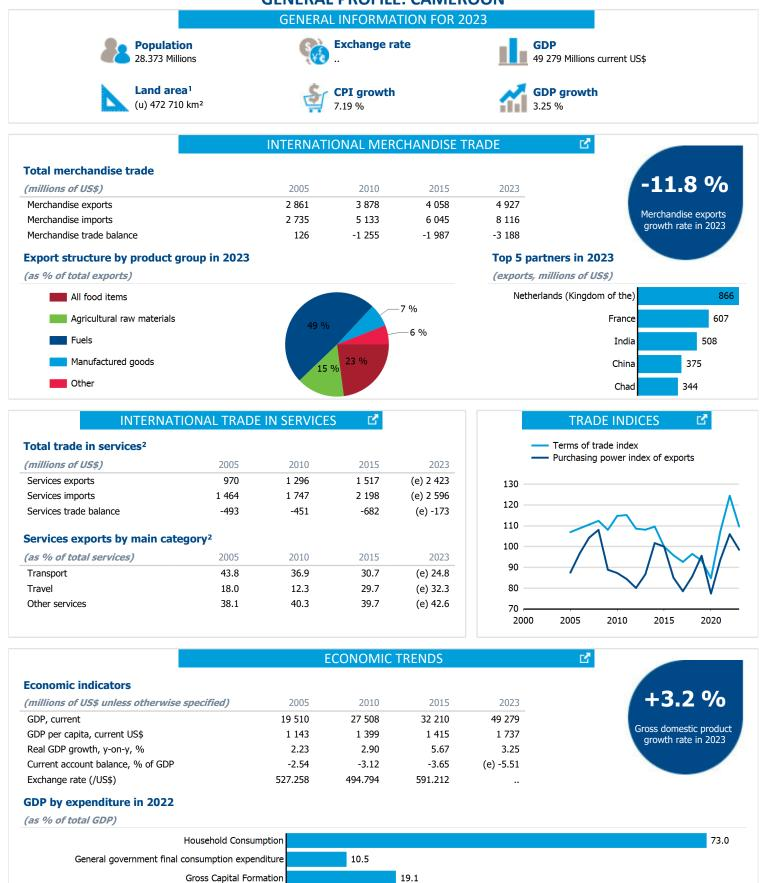


Empowering development through data and statistics

GENERAL PROFILE: CAMEROON



19.3

22.0

Exports

Imports

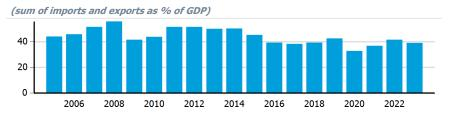
CAMEROON

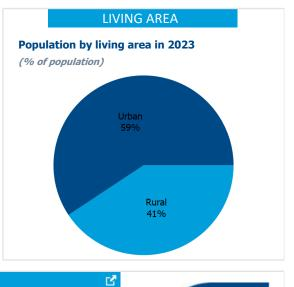
		CAIVIER					
	FDI AND EXT	ERNAL FINA	NCIAL RESO	OURCES	C ²		
Financial flows							
(millions of US\$ unless otherwise specified)	2005	2010	2015	2023		-0.2 %	
FDI inflows	234.01 -23.17	-0.55 -35.80	694.34 55.82	799.20 -109.13	FDI outflows as % of GD in 2023		
FDI outflows							
Personal remittances, % of GDP			0.75	1.19		11 2025	
Financial flows trends (millions of US\$) — FDI inflows					Personal re	mittances receipts	
1200 r						г 800	
1200							
900 -					\wedge	- 600	
		_			\sim		
600 -	Λ		\checkmark			- 400	
	/ \		\sim				
300 -						- 200	

0 2000 2001 2002 2003 2004 2005 2006 2007 2008 2009 2010 2011 2012 2013 2014 2015 2016 2017 2018 2019 2020 2021 2022 2023 -300

TRADE IN GOODS AND SERVICES ď Trade balance indicators² (as % and index) 2023 2005 2010 2015 Balance, % of GDP (e) -4.62 -0.57 -2.78 -3.27 Balance, % of imports -2.56 -11.99 -13.53 (e) -21.17 Normalized balance -0.013 -0.064 -0.073 (e) -0.118

Trade openness²





0

L-200

0.319 %

Share of the total world merchant fleet in 2023

OTHER INDICATORS

Maritime transport indicators				
	2005	2010	2015	2023
Merchant fleet, national flag (thousands of DWT)	365	9	434	7 255
Container port throughput (TEU)		290 000	379 915	-
Information economy indicators				
(as % of)	2005	2010	2015	2023
Share of ICT goods, % of total exports	0.03	0.02	0.03	
5,				
Share of ICT goods, % of total imports	3.20	2.49	3.38	

CAMEROON

Source: UN Trade and Development, UNCTADstat (https://unctadstat.unctad.org/datacentre)

Notes:

- 1 Land area refers to the total area of a country excluding area under inland water bodies. It differs from the country area, that includes area under inland water bodies, but excludes offshore territorial waters.
- 2 Statistics presented correspond to the 6th edition of the IMF Balance of Payments and International Investment Position Manual (BPM6, 2009).
- e Estimated.
- u Estimated. Data refers to 2020.

Symbols for missing values:

- 0 Zero means that the amount is nil or negligible
- .. No value reported or collected
- _ Not applicable
- ... Not available, including no quotation
- # Non-relevant calculation
- Not publishable
- *** Negative accumulation of flows; Value included in regional and global totals

Abbreviations & acronyms:

- DWT: Dead weight tons
- FDI: Foreign direct investment
- GDP: Gross domestic product
- ICT: Information and communication technology
- TEU: Twenty foot equivalent unit
- US\$: United States dollar

Disclaimer:

The designations employed and the presentation of the material on the UNCTAD Data Hub do not imply the expression of any opinion whatsoever on the part of the secretariat of the United Nations concerning the legal status of any country, territory, city or area, or of its authorities, or concerning the delimitation of its frontiers or boundaries.

Where the designations "economy" or "country or area" appear in texts or tables, they cover regions, countries, territories, cities or areas.

UNCTAD strives for the highest level of accuracy and is committed to promptly correcting any errors on its part. It does not guarantee or make any express or implied representations regarding the accuracy, reliability, correctness, fitness for use for a particular purpose, or otherwise, whatsoever, of any of the tables in the UNCTAD Data Hub.

Generation date: 15 April 2025