

Data Hub

Empowering development through data and statistics

GENERAL PROFILE: AZERBAIJAN









72 356 Millions current US\$

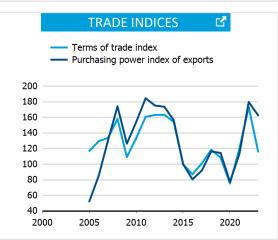


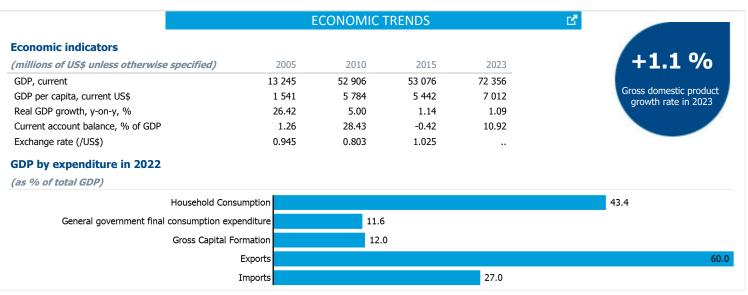




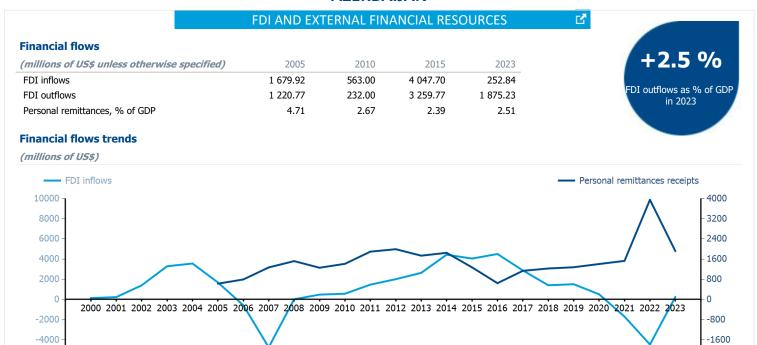
INTERNATIONAL MERCHANDISE TRADE 团 **Total merchandise trade** -11.1 % (millions of US\$) 2005 2010 2015 2023 26 476 Merchandise exports 7 649 16 592 33 899 Merchandise exports 17 285 Merchandise imports 4 350 6 746 9 217 growth rate in 2023 Merchandise trade balance 3 299 19 730 7 376 16 613 Export structure by product group in 2023 Top 5 partners in 2023 (as % of total exports) (exports, millions of US\$) Italy 15 707 Fuels 4 % 3 807 Türkiye Manufactured goods Greece 1 549 Russian Federation Other Czechia

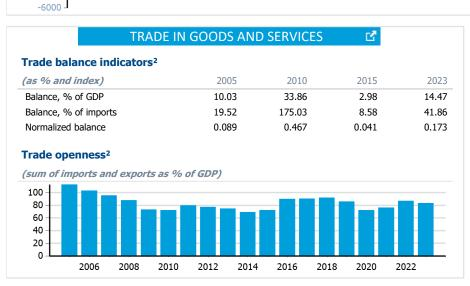
Total trade in services ²				
lotal trade in services ²				
(millions of US\$)	2005	2010	2015	202
Services exports	741	2 494	4 444	6 28
Services imports	2 659	3 929	8 673	8 62
Services trade balance	-1 917	-1 436	-4 229	-2 33
Services exports by main ca	tegory ²			
(as % of total services)	2005	2010	2015	202
Transport	32.3	25.8	34.2	46.
Travel	10.5	26.4	52.0	23.
Other services	49.4	32.6	12.3	29.

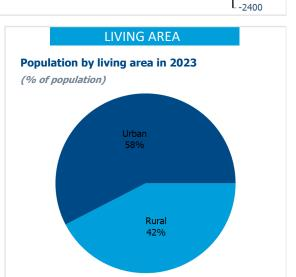




AZERBAIJAN







%

l world n 2023

	OTHER INDIC	ATORS		샵	
Maritime transport indicators					
	2005	2010	2015	2023	0.0
Merchant fleet, national flag (thousands of DWT)	552	663	726	765	
Container port throughput (TEU) Information economy indicators					Share of merchar
(as % of)	2005	2010	2015	2023	
Share of ICT goods, % of total exports	0.01	0.01	0.02	0.06	
Share of ICT goods, % of total imports	4.61	3.46	2.58	5.43	
Share of workforce involved in the ICT sector			2.28		

AZERBAIJAN

Source: UN Trade and Development, UNCTADstat (https://unctadstat.unctad.org/datacentre)

Notes:

- Land area refers to the total area of a country excluding area under inland water bodies. It differs from the country area, that includes area under inland water bodies, but excludes offshore territorial waters.
- 2 Statistics presented correspond to the 6th edition of the IMF Balance of Payments and International Investment Position Manual (BPM6, 2009).
- u Estimated. Data refers to 2020.

Symbols for missing values:

- O Zero means that the amount is nil or negligible
- .. No value reported or collected
- _ Not applicable
- ... Not available, including no quotation
- # Non-relevant calculation
- Not publishable
- *** Negative accumulation of flows; Value included in regional and global totals

Abbreviations & acronyms:

DWT: Dead weight tons

FDI: Foreign direct investment GDP: Gross domestic product

ICT: Information and communication technology

TEU: Twenty foot equivalent unit

US\$: United States dollar

Disclaimer:

The designations employed and the presentation of the material on the UNCTAD Data Hub do not imply the expression of any opinion whatsoever on the part of the secretariat of the United Nations concerning the legal status of any country, territory, city or area, or of its authorities, or concerning the delimitation of its frontiers or boundaries.

Where the designations "economy" or "country or area" appear in texts or tables, they cover regions, countries, territories, cities or areas.

UNCTAD strives for the highest level of accuracy and is committed to promptly correcting any errors on its part. It does not guarantee or make any express or implied representations regarding the accuracy, reliability, correctness, fitness for use for a particular purpose, or otherwise, whatsoever, of any of the tables in the UNCTAD Data Hub.

Generation date: 15 April 2025