

# **Data Hub**

## Empowering development through data and statistics

### **GENERAL PROFILE: TOKELAU**









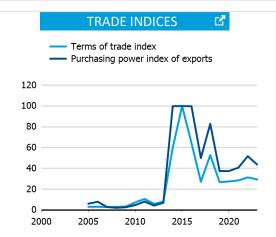






#### **INTERNATIONAL MERCHANDISE TRADE** 团 **Total merchandise trade** -4.1 % (millions of US\$) 2005 2010 2015 2023 (e) 0.188 (e) 0.225 Merchandise exports (e) 0.076 0.132 Merchandise exports Merchandise imports 0.036 (e) 0.037 (e) 0.440 (e) 0.043 growth rate in 2023 Merchandise trade balance (e) -0.215 (e) 0.033 0.096 (e) 0.151 Export structure by product group in 2023 Top 5 partners in 2023 (as % of total exports) (exports, millions of US\$) Czechia 0.171 Manufactured goods Singapore 0.004 United States 0.002 100 % 0 % Brazil 0.002 Other South Africa 0.002


Total trade in services <sup>2</sup>				
(millions of US\$)	2005	2010	2015	202
Services exports				
Services imports				
Services trade balance				
Services exports by main cat	tegory <sup>2</sup>			
(as % of total services)	2005	2010	2015	2023
Transport				
Travel				
TTUVCI				



Е	CONOMIC T	RENDS		ď
2005	2010	2015	2023	/ · · · · ·
				Gross domestic produ growth rate in 2023
				growth rate in 2023
1.420	1.388	1.434		
	2005   	2005 2010   		2005     2010     2015     2023                         1420     1388     1434

# **TOKELAU**

	FDI AND EXTERNAL FINANCIAL RESOURCES				
inancial flows					
millions of US\$ unless otherwise specified)	2005	2010	2015	2023	
FDI inflows					
FDI outflows					
Personal remittances, % of GDP					

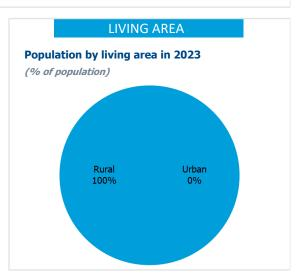


### **Financial flows trends**

(millions of US\$)

No data available

	SERVICES		
2005	2010	2015	2023
-	-	-	-
-	-	-	-
of GDP)			
	 - -	 	



	OTHER INDIC	OTHER INDICATORS		
Maritime transport indicators				
	2005	2010	2015	2023
Merchant fleet, national flag (thousands of DWT)				
Container port throughput (TEU)				
Information economy indicators				
(as % of)	2005	2010	2015	2023
Share of ICT goods, % of total exports				
Share of ICT goods, % of total imports				
Share of workforce involved in the ICT sector				



### **TOKELAU**

Source: UN Trade and Development, UNCTADstat (https://unctadstat.unctad.org/datacentre)

#### Notes:

- Land area refers to the total area of a country excluding area under inland water bodies. It differs from the country area, that includes area under inland water bodies, but excludes offshore territorial waters.
- 2 Statistics presented correspond to the 6th edition of the IMF Balance of Payments and International Investment Position Manual (BPM6, 2009).
- e Estimated.
- u Estimated. Data refers to 2020.

#### Symbols for missing values:

- O Zero means that the amount is nil or negligible
- .. No value reported or collected
- \_ Not applicable
- ... Not available, including no quotation
- # Non-relevant calculation
- Not publishable
- \*\*\* Negative accumulation of flows; Value included in regional and global totals

#### Abbreviations & acronyms:

DWT: Dead weight tons
FDI: Foreign direct investment
GDP: Gross domestic product

ICT: Information and communication technology

TEU: Twenty foot equivalent unit

US\$: United States dollar

#### Disclaimer:

The designations employed and the presentation of the material on the UNCTAD Data Hub do not imply the expression of any opinion whatsoever on the part of the secretariat of the United Nations concerning the legal status of any country, territory, city or area, or of its authorities, or concerning the delimitation of its frontiers or boundaries.

Where the designations "economy" or "country or area" appear in texts or tables, they cover regions, countries, territories, cities or areas.

UNCTAD strives for the highest level of accuracy and is committed to promptly correcting any errors on its part. It does not guarantee or make any express or implied representations regarding the accuracy, reliability, correctness, fitness for use for a particular purpose, or otherwise, whatsoever, of any of the tables in the UNCTAD Data Hub.

Generation date: 15 April 2025