

# Data Hub

# Empowering development through data and statistics

# **GENERAL PROFILE: GUINEA-BISSAU**















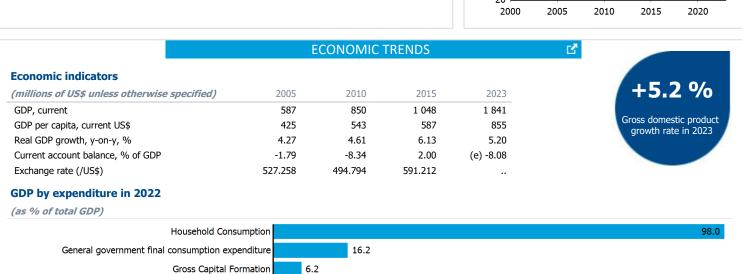
#### INTERNATIONAL MERCHANDISE TRADE 团 **Total merchandise trade** -2.2 % (millions of US\$) 2005 2010 2015 2023 Merchandise exports 89 127 252 240 Merchandise exports (h) 233 251 474 Merchandise imports 461 growth rate in 2023 Merchandise trade balance (h) -144 -335 1 -234 Export structure by product group in 2023 Top 5 partners in 2023 (exports, millions of US\$) (as % of total exports) India 80 All food items 14 % Singapore 79 8 % Agricultural raw materials China 34 Belgium 17 Other Viet Nam

Total trade in services <sup>2</sup>				
(millions of US\$)	2005	2010	2015	202
Services exports	5	44	36	(e) 4
Services imports	42	103	131	(e) 18
Services trade balance	-37	-59	-95	(e) -14
Services exports by main cat	egory <sup>2</sup>			
(as % of total services)	2005	2010	2015	202
Transport	9.5	0.7	0.2	(e) 1.
Travel	31.3	30.2	47.6	(e) 52.
Other services	59.2	69.1	51.6	(e) 44.2

Exports

**Imports** 

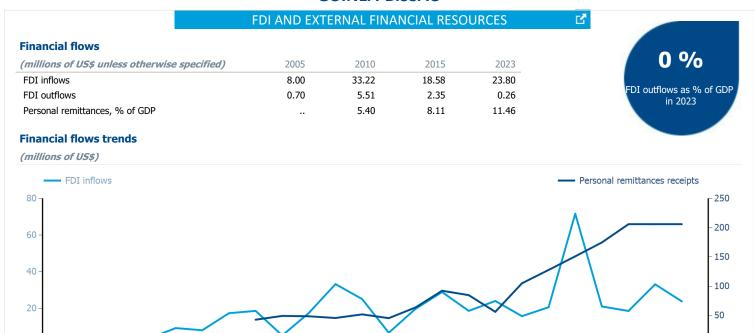


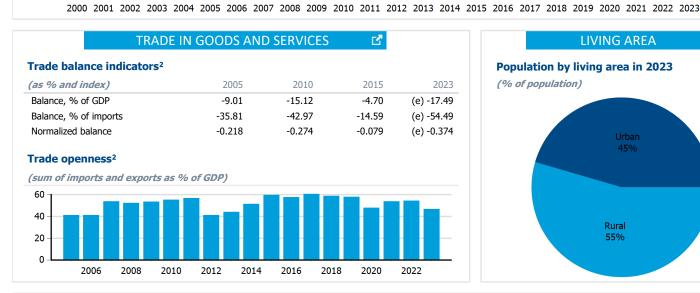


16.6

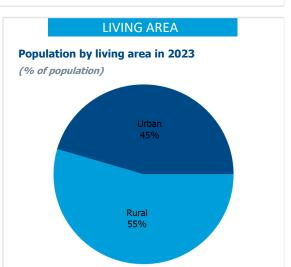
35.1

# **GUINEA-BISSAU**





0



	OTHER INDICATORS				
Maritime transport indicators					
	2005	2010	2015	2023	
Merchant fleet, national flag (thousands of DWT)	2	2	2	87	
Container port throughput (TEU)					
Information economy indicators					
(as % of)	2005	2010	2015	2023	
Share of ICT goods, % of total exports					
Share of ICT goods, % of total imports	1.80		4.71		
Share of workforce involved in the ICT sector					

0.004 % Share of the total world merchant fleet in 2023

0

## **GUINEA-BISSAU**

Source: UN Trade and Development, UNCTADstat (https://unctadstat.unctad.org/datacentre)

#### Notes:

- Land area refers to the total area of a country excluding area under inland water bodies. It differs from the country area, that includes area under inland water bodies, but excludes offshore territorial waters.
- 2 Statistics presented correspond to the 6th edition of the IMF Balance of Payments and International Investment Position Manual (BPM6, 2009).
- e Estimated.
- h Break.
- u Estimated. Data refers to 2020.

### Symbols for missing values:

- O Zero means that the amount is nil or negligible
- .. No value reported or collected
- \_ Not applicable
- ... Not available, including no quotation
- # Non-relevant calculation
- Not publishable
- \*\*\* Negative accumulation of flows; Value included in regional and global totals

### Abbreviations & acronyms:

DWT: Dead weight tons

FDI: Foreign direct investment GDP: Gross domestic product

ICT: Information and communication technology

TEU: Twenty foot equivalent unit

US\$: United States dollar

### Disclaimer:

The designations employed and the presentation of the material on the UNCTAD Data Hub do not imply the expression of any opinion whatsoever on the part of the secretariat of the United Nations concerning the legal status of any country, territory, city or area, or of its authorities, or concerning the delimitation of its frontiers or boundaries.

Where the designations "economy" or "country or area" appear in texts or tables, they cover regions, countries, territories, cities or areas.

UNCTAD strives for the highest level of accuracy and is committed to promptly correcting any errors on its part. It does not guarantee or make any express or implied representations regarding the accuracy, reliability, correctness, fitness for use for a particular purpose, or otherwise, whatsoever, of any of the tables in the UNCTAD Data Hub.

Generation date: 15 April 2025