

Data Hub

Empowering development through data and statistics

GENERAL PROFILE: MALAWI









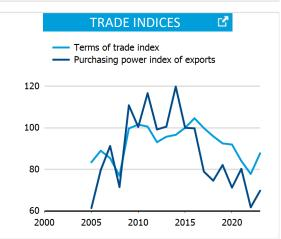


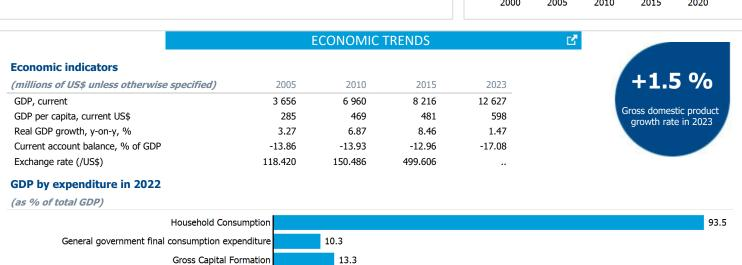




INTERNATIONAL MERCHANDISE TRADE 团 **Total merchandise trade** +7.3 % (millions of US\$) 2005 2010 2015 2023 Merchandise exports 508 1 109 1 072 966 Merchandise exports 1 181 3 141 Merchandise imports 2 165 2 270 growth rate in 2023 Merchandise trade balance -673 -1 056 -1 198 -2 175 Export structure by product group in 2023 Top 5 partners in 2023 (exports, millions of US\$) (as % of total exports) Belgium 154 All food items 8 % United Republic of Tanzania 105 2 % Manufactured goods 54 South Africa 52 Other Zimbabwe 51

Total trade in services ²				
(millions of US\$)	2005	2010	2015	202
Services exports	67	80	116	(e) 47
Services imports	159	240	293	(e) 57
Services trade balance	-92	-160	-176	(e) -10
Services exports by main ca	tegory ²			
(as % of total services)	2005	2010	2015	202
Transport	44.5	41.0	19.8	(e) 13.
Transport		20.0	29.8	(e) 5.
Transport Travel	43.4	38.8	25.0	(0) 0.





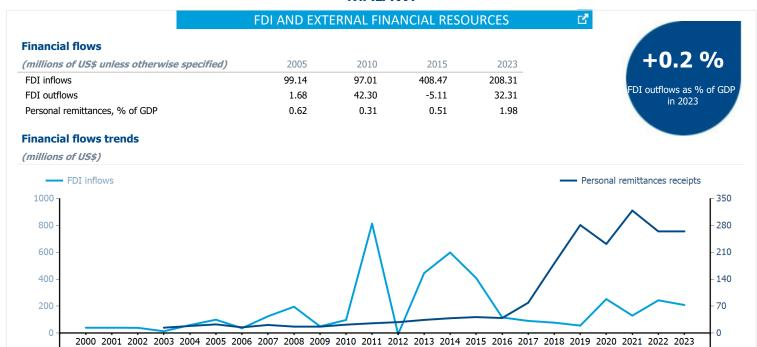
29.4

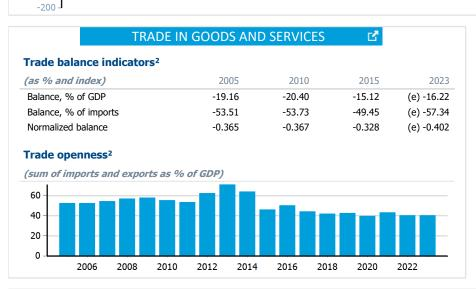
11.8

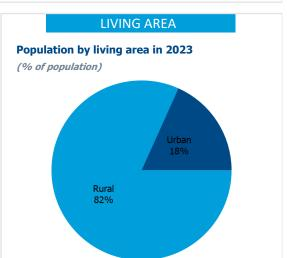
Exports

Imports

MALAWI







	OTHER INDICATORS			샵
Maritime transport indicators				
	2005	2010	2015	2023
Merchant fleet, national flag (thousands of DWT)				
Container port throughput (TEU)				
Information economy indicators				
(as % of)	2005	2010	2015	2023
Share of ICT goods, % of total exports	0.17	0.35	0.13	0.03
Share of ICT goods, % of total imports	3.56	5.06	3.33	2.12
Share of workforce involved in the ICT sector				



L-70

MALAWI

Source: UN Trade and Development, UNCTADstat (https://unctadstat.unctad.org/datacentre)

Notes:

- Land area refers to the total area of a country excluding area under inland water bodies. It differs from the country area, that includes area under inland water bodies, but excludes offshore territorial waters.
- 2 Statistics presented correspond to the 6th edition of the IMF Balance of Payments and International Investment Position Manual (BPM6, 2009).
- e Estimated.
- u Estimated. Data refers to 2020.

Symbols for missing values:

- O Zero means that the amount is nil or negligible
- .. No value reported or collected
- _ Not applicable
- ... Not available, including no quotation
- # Non-relevant calculation
- Not publishable
- *** Negative accumulation of flows; Value included in regional and global totals

Abbreviations & acronyms:

DWT: Dead weight tons
FDI: Foreign direct investment
GDP: Gross domestic product

ICT: Information and communication technology

TEU: Twenty foot equivalent unit

US\$: United States dollar

Disclaimer:

The designations employed and the presentation of the material on the UNCTAD Data Hub do not imply the expression of any opinion whatsoever on the part of the secretariat of the United Nations concerning the legal status of any country, territory, city or area, or of its authorities, or concerning the delimitation of its frontiers or boundaries.

Where the designations "economy" or "country or area" appear in texts or tables, they cover regions, countries, territories, cities or areas.

UNCTAD strives for the highest level of accuracy and is committed to promptly correcting any errors on its part. It does not guarantee or make any express or implied representations regarding the accuracy, reliability, correctness, fitness for use for a particular purpose, or otherwise, whatsoever, of any of the tables in the UNCTAD Data Hub.

Generation date: 15 April 2025