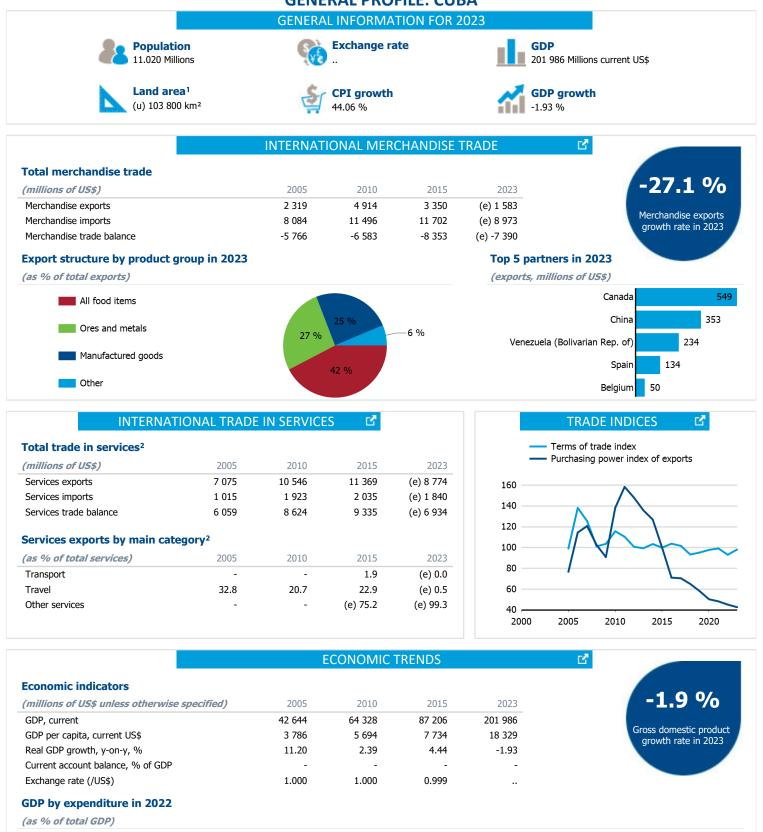



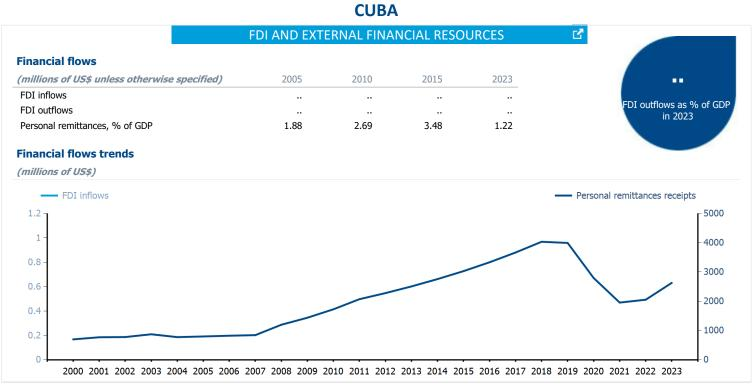
# Data Hub

# Empowering development through data and statistics

# **GENERAL PROFILE: CUBA**

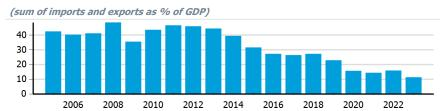


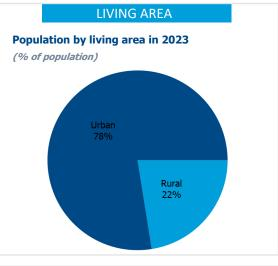




	TRADI	C.			
Trade bala	nce indicators <sup>2</sup>				
(as % and i	ndex)	2005	2010	2015	2023
Balance, % d	of GDP	2.89	5.24	2.68	(e) -0.36
Balance, % d	of imports	14.58	27.35	18.53	(e) -6.17
Normalized b	balance	0.068	0.120	0.085	(e) -0.032

### Trade openness<sup>2</sup>





0.025 %

Share of the total world merchant fleet in 2023

Ľ

## **OTHER INDICATORS**

Maritime transport indicators				
	2005	2010	2015	2023
Merchant fleet, national flag (thousands of DWT)	176	49	29	573
Container port throughput (TEU)		228 346	330 713	311 127
information economy indicators				
(as % of)	2005	2010	2015	2023
Share of ICT goods, % of total exports	0.79			
Share of ICT goods, % of total imports	2.60			

# **CUBA**

### Source: UN Trade and Development, UNCTADstat (https://unctadstat.unctad.org/datacentre)

#### Notes:

- 1 Land area refers to the total area of a country excluding area under inland water bodies. It differs from the country area, that includes area under inland water bodies, but excludes offshore territorial waters.
- 2 Statistics presented correspond to the 6th edition of the IMF Balance of Payments and International Investment Position Manual (BPM6, 2009).
- e Estimated.
- u Estimated. Data refers to 2020.

### Symbols for missing values:

- 0 Zero means that the amount is nil or negligible
- .. No value reported or collected
- \_ Not applicable
- ... Not available, including no quotation
- # Non-relevant calculation
- Not publishable
- \*\*\* Negative accumulation of flows; Value included in regional and global totals

### Abbreviations & acronyms:

- DWT: Dead weight tons
- FDI: Foreign direct investment
- GDP: Gross domestic product
- ICT: Information and communication technology
- TEU: Twenty foot equivalent unit
- US\$: United States dollar

#### Disclaimer:

The designations employed and the presentation of the material on the UNCTAD Data Hub do not imply the expression of any opinion whatsoever on the part of the secretariat of the United Nations concerning the legal status of any country, territory, city or area, or of its authorities, or concerning the delimitation of its frontiers or boundaries.

Where the designations "economy" or "country or area" appear in texts or tables, they cover regions, countries, territories, cities or areas.

UNCTAD strives for the highest level of accuracy and is committed to promptly correcting any errors on its part. It does not guarantee or make any express or implied representations regarding the accuracy, reliability, correctness, fitness for use for a particular purpose, or otherwise, whatsoever, of any of the tables in the UNCTAD Data Hub.

Generation date: 15 April 2025